IPCI (IP as a Cluster Interconnect)

Akila B. OpenVMS Engineering Germany, Sep, 2009



Europe 2009 Technical Update Days

© 2009 Hewlett-Packard Development Company, L.P. The information contained herein is subject to change without notice



Agenda

- Introduction to OpenVMS Clustering Technology
- Disaster Tolerant Clusters with OpenVMS
- Cluster Communication Architecture
- Need for IPCI solution
- IPCI Solution details
- Salient features of IPCI
- Customer advantage



Introduction to OpenVMS Clustering

- Reliability
 - HP OpenVMS is known as "**gold standard**" in disaster tolerance
- Scalability
 - Qualified for 96 nodes and also mixed architecture configuration (IPF-Alpha, Alpha-VAX)
 - OpenVMS supports clusters with up to 500 miles apart
- Manageability
 - Shared-Everything model with Cluster wide file system
 - Single System Image, Cluster wide management facility

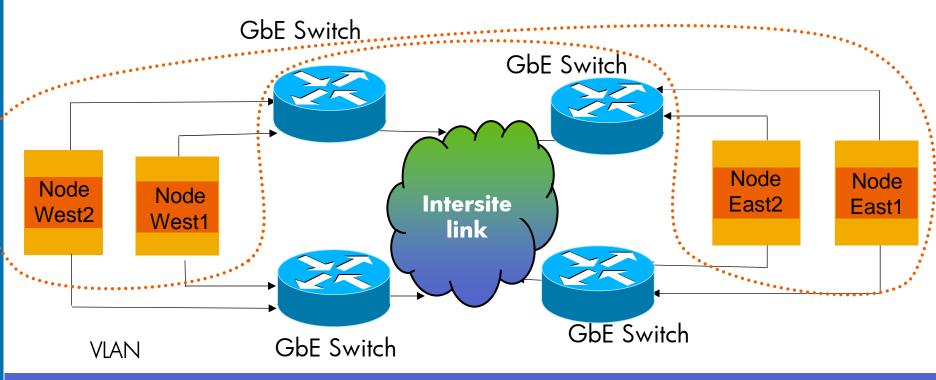


Disaster Tolerant (DT) Clusters with OpenVMS

- High Availability
 - Can be configured to withstand multiple points of failure
 - Supports configurations with applications active at multiple sites with automatic load balancing and failover
 - Automatic and transparent cluster failover
 - Host Based Volume Shadowing
- Uses industry standard storage and interconnects (SAN, FCIP, Ethernet)
- Distributed Lock Management
- Quorum site to avoid partitioned cluster.



Disaster Tolerant /Long Distance OpenVMS Clusters



LAN bridging/Extended LANs using switches

Nodes East1, East2, West1, West2 belong to same LAN/VLAN

Cluster traffic is non-routable

- Introduction to OpenVMS Clustering Technology
- Disaster Tolerant Clusters with OpenVMS
- Cluster Communication Architecture
- Need for IPCI solution
- IPCI Solution details
- Salient features of IPCI
- Customer advantage



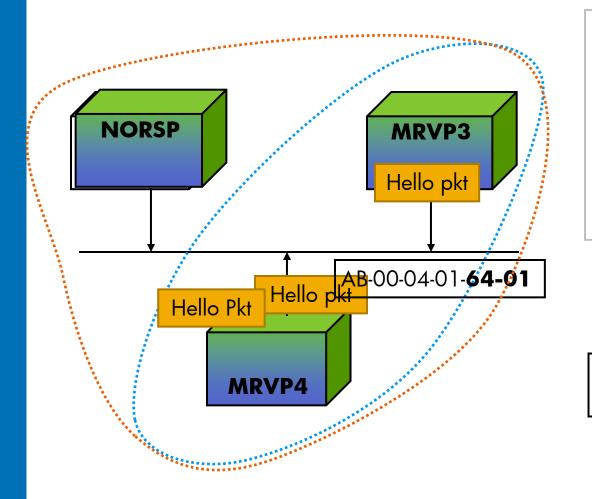
Current OpenVMS Cluster Interconnect Solution

- SCA (alias SCS) System Communication architecture
 - -Cluster communication protocol
- Cluster Interconnect
 - –Alpha : LAN, Memory Channel, Shared Memory, Cl

-IA64 (Integrity) :LAN



OpenVMS Cluster Communication in LAN

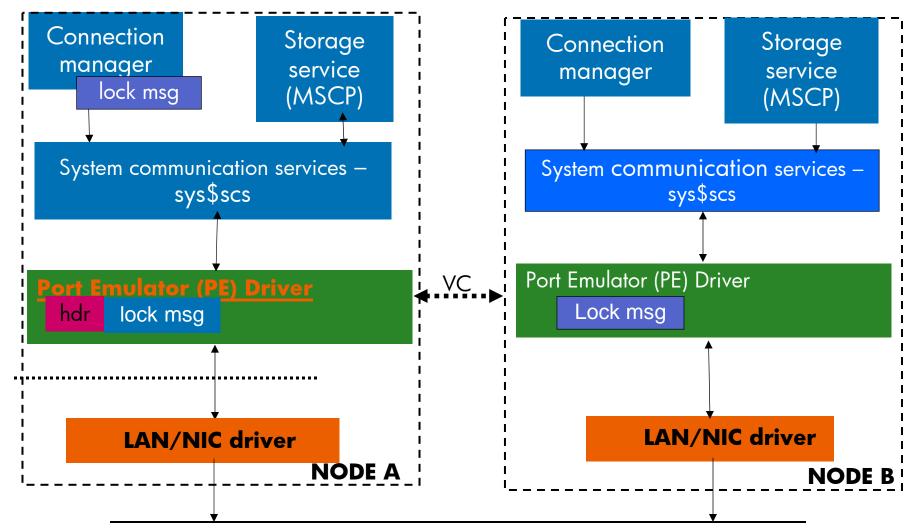


MRVP3 and MRVP4 are in cluster Cluster group number 100 The multicast address is AB-00-04-01-00-01 + the cluster group number AB-00-04-01-**64-01**

Configure NORSP as cluster and reboot NORSP



OpenVMS Cluster Communication Architecture



• VC – Virtual Circuit consists of LAN Channels



Port Emulator (PE) Driver

- Component that implements OpenVMS Cluster communications in LAN (NISCA aka Network Interconnect System Communication Architecture)
- Transmits and receives datagram, sequenced messages and block transfer of data
- Multilayered architecture
- Consists of Transport layer, Channel Control Layer and Data Exchange layer





Current Solution - Summary

- OpenVMS customers use LAN interconnect primarily for Cluster communications
- NISCA protocol which is used for Cluster communication is LAN based
- OpenVMS Nodes should be in same LAN or VLAN for cluster communications
- Bridging and Extended LAN used for inter-site cluster communication



- Introduction to OpenVMS Clustering Technology
- Disaster Tolerant Clusters with OpenVMS
- Cluster Communication Architecture

Need for IPCI solution

- IPCI Solution details
- Salient features of IPCI
- Customer advantage



IP as a Cluster Interconnect (IPCI)

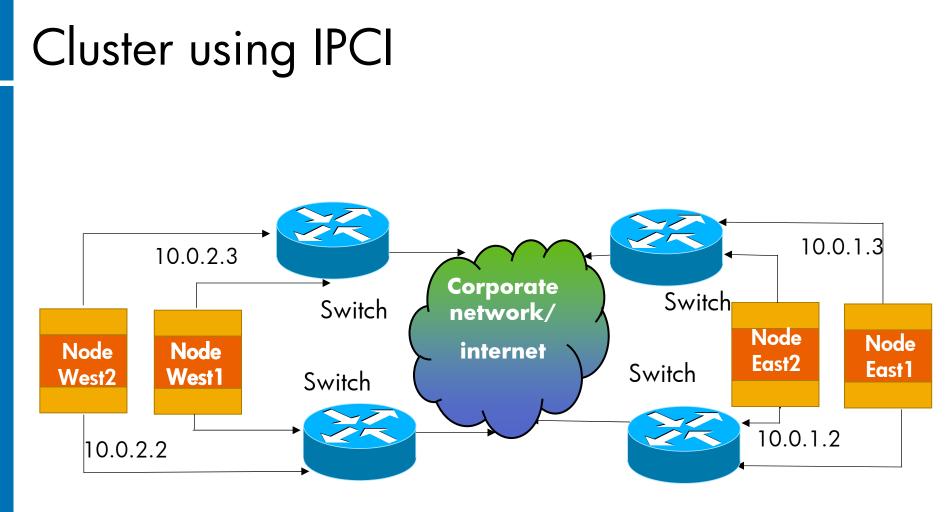
- Ability to use IP for OpenVMS clusters communications
- Enable OpenVMS cluster communication module (PE driver) to use IP stack
- Coexist with LAN interconnect for Cluster communication
- IP unicast and optionally IP multicast for node discovery



Motivation for IPCI

- Network switch during higher loads give priority to IP traffic than cluster (SCS) traffic
- Cluster instability during periods of heavy IP usage
- Ability to work without need of special network setting/devices
- Corporate policies restricting non-IP protocols
- Switch vendor dropping support for bridging
- IP is de-facto industry standard
- Leveraging benefits of improvements in IP technology





• Node East1, East2, West1,West2 can be part of the same or **different LAN** for cluster communications using IPCI. *Cluster traffic is routable*

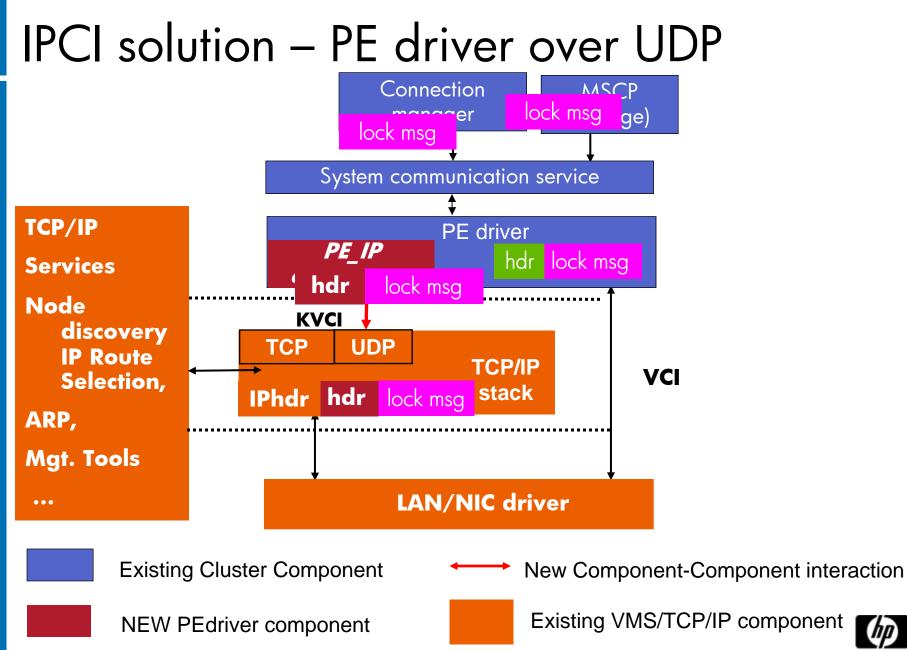
•East1 and West 2 has a Virtual Circuit (VC) VC consists of IP channels for SCS traffic

- Introduction to OpenVMS Clustering Technology
- Disaster Tolerant Clusters with OpenVMS
- Cluster Communication Architecture
- Need for IPCI solution

IPCI Solution details

- Salient features of IPCI
- Customer advantage





invent

IPCI – Major Parts

- PEdriver over UDP Support
- TCP/IP Services boot time loading & initialization
- Availability Manager Support



PE driver over UDP

- The IP UDP service has the same packet delivery characteristics as 802 LANs
- PEdriver uses the IP based UDP datagram service as another LAN device
- Only the lowest layer of PEdriver has extension to locate and connect to the TCP/IP
- Uses Kernel mode Interface to talk to IP stack
- Node discovery using IP Unicast through configuration file
- Alternate Mechanism: IP Multicast



TCP/IP Services boot time loading and Initialization

- Cluster communications are available in an IP only network environment
- Loading of TCP/IP drivers during boot
- Cluster formation in a IP only network
- Existing boot sequence LAN, PE driver, TCP/IP
- Boot Sequence with IPCI LAN, TCP/IP, PE driver
- Ability to make use of boot time configuration information to initialize TCP/IP services

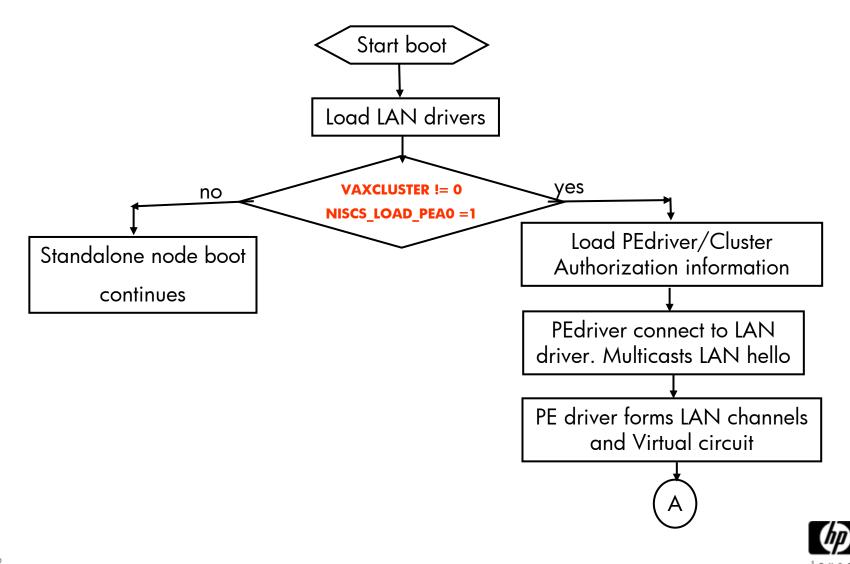


Availability Manager Support

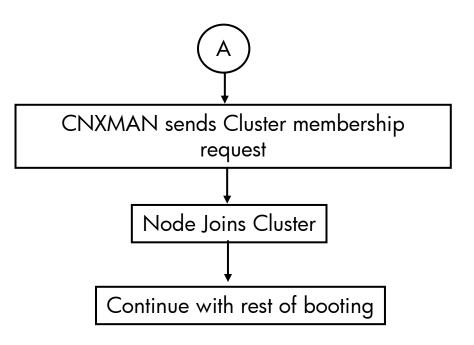
- Support for IPCI in Availability manager
- Monitor cluster with nodes beyond single LAN



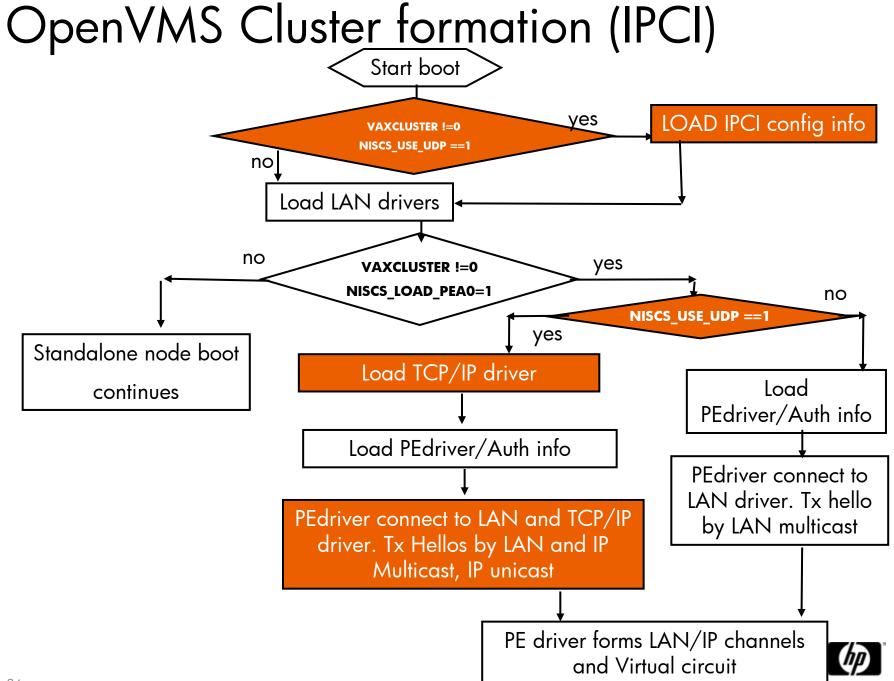
OpenVMS Cluster formation (LAN)



OpenVMS Cluster formation (LAN)







Node Discovery – Unicast and Multicast

- Node discovery and hello packets
 - IP unicast address (IPv4 address of node)
 - IP multicast technique (Administratively scoped address)
- Unicast can be used if IP multicast is not enabled in network
- Efficient and reliable multicasting
- Basic Cluster principle: All nodes must see all

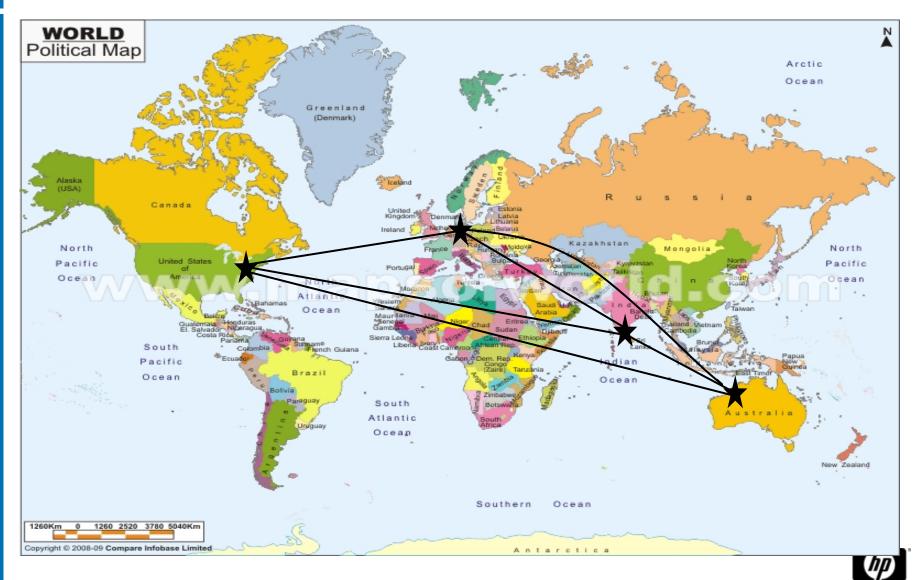


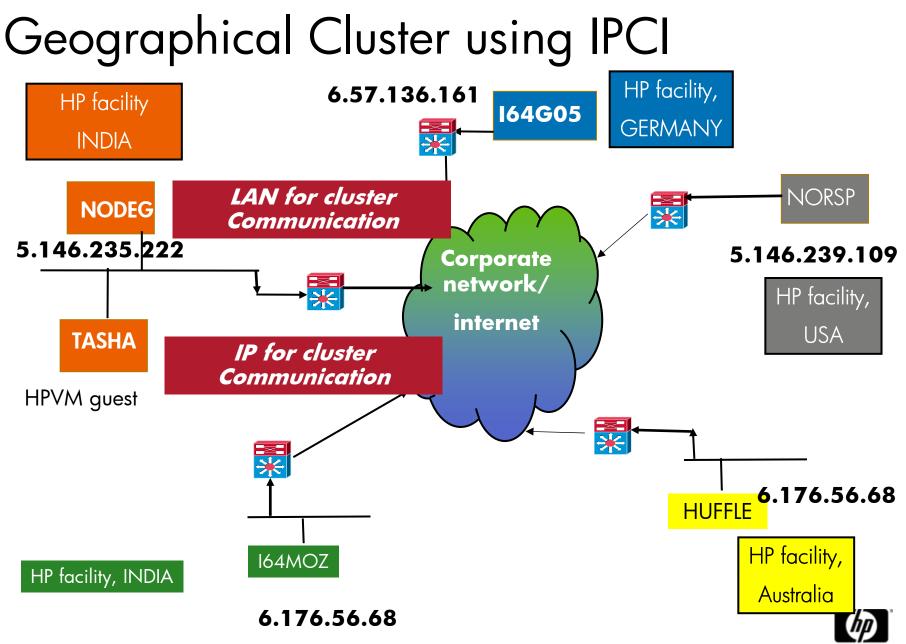
Cluster using IPCI

- 3 nodes in HP, India
- 1 node in HP, USA
- 1 node in HP Germany , 1 node in HP Australia
- 1 HPVM guest node
- Distance between Bangalore facilities <50 miles (PEdriver Latency same as Ping Latency , approx 4ms)
- Distance between India and US 8000 miles (Latency approx 350ms)



IPCI Cluster





SHOW CLUSTER

File Edi		Dptions Script Help							
Ţ		luster from syst	cem ID 25524 node: PERK			15-MAR-2009	18:21:53		
	NODE	SOFTWARE	STATUS						
	PERK	VMS XC1K-BL1	MEMBER						
	NODEG	VMS XC1J-J2I	MEMBER						
	I64MOZ	VMS XC1J-J2I	MEMBER						
	TASHA	VMS XC1Y-J2I	MEMBER						ging
	NORSP	VMS XC1J-J2I	MEMBER						5 5
	HUFFLE	VMS XC1K-BL1	MEMBER						
	I64G05	VMS XC1J-J2I	MEMBER						
S	\$								
									*
VT42	F1 F2 20-7 24:3 Caps Ho	Id On Line	F5	F6 F7	F8	F9	F10	F11	F12
🦺 st	tart 🔰 🙆 😂 🔯 🎽	🚺 7 Notepad 🔹 🚊 16 pt525	👻 🙆 Drafts - Microsoft Ou	ACTION REQ'D: Rene	Microsoft PowerPoint	C: Wil\tud08		en 🔇 🛤 🖸 🗞 🍪	
- 29									invent

Add a node into a IPCI cluster

\$ @SYS\$MANAGER:CLUSTER_CONFIG_LAN

Cluster Configuration Procedure CLUSTER_CONFIG_LAN Version V2.80 Executing on an IA64 System

DECnet Phase IV is installed on this node. IA64 satellites will use TCP/IP BOOTP and TFTP services for downline loading

TCP/IP is installed and running on this node.

Enter a "?" for help at any prompt. If you are familiar with the execution of this procedure, you may want to mute extra notes and explanations by invoking it with "@CLUSTER_CONFIG_LAN BRIEF".

This IA64 node is not currently a cluster member. MAIN Menu

- 1. ADD I64MOZ to existing cluster, or form a new cluster.
- 2. MAKE a directory structure for a new root on a system disk.
- 3. DELETE a root from a system disk.
- 4. EXIT from this procedure.



1. ADD I64MOZ to existing cluster, or form a new cluster.

2. MAKE a directory structure for a new root on a system disk.

3. DELETE a root from a system disk.

4. EXIT from this procedure.

Enter choice [4]: 1 Is the node to be a clustered node with a shared SCSI/FIBRE-CHANNEL bus (Y/N)? n IA64 node, using LAN for cluster communications. PEDRIVER will be loaded. No other cluster interconnects are supported for IA64 nodes. Enter this cluster's group number: 1985 Enter this cluster's password: Re-enter this cluster's password for verification: **ENABLE IP for cluster communications (Y/N)? Y** UDP port number to be used for Cluster Communication over IP[49153]? Enable IP multicast for cluster communication(Y/N)[Y]? What is IP the multicast address[239.242.7.193]? What is the TTL (time to live) value for IP multicast packets [32] ? Do you want to enter unicast address(es)(Y/N)[Y]? What is the unicast address [Press [RETURN] to end the list]? 6.118.162.109 What is the unicast address[Press [RETURN] to end the list]? 6.50.12.169 What is the unicast address [Press [RETURN] to end the list]? 6.176.56.68 What is the unicast address[Press [RETURN] to end the list]? 5.146.235.222 What is the unicast address[Press [RETURN] to end the list]? 6.138.182.6 What is the unicast address[Press [RETURN] to end the list]?



What is the unicast address[Press [RETURN] to end the list]?

Cluster Communications over IP has been enabled. Now CLUSTER_CONFIG_LAN will run the SYS\$MANAGER:TCPIP\$CONFIG procedure. Please select the IP interfaces to be used for Cluster Communications over IP (IPCI). This can be done selecting "Core Environment" option from the main menu followed by the "Interfaces" option. You may also use this opportunity to configure other aspects.

TCP/IP Network Configuration Procedure

This procedure helps you define the parameters required to run HP TCP/IP Services for OpenVMS on this system.

%TCPIP-I-IPCI, TCP/IP Configuration is limited to IPCI.
-TCPIP-I-IPCI, Rerun TCPIP\$CONFIG after joining the cluster.
Press Return to continue ...



- HP TCP/IP Services for OpenVMS Interface & Address Configuration Menu
 Hostname Details: Configured=Not Configured, Active=Not Configured
 Configuration options:
 - 0 Set The Target Node (Current Node: I64MOZ)
 - 1 IEO Menu (EIAO: TwistedPair 100mbps)
 - 2 IE1 Menu (EIBO: TwistedPair 1000mbps)
 - [E] Exit menu

Enter configuration option: 1



* IPCI Address Configuration *

Only IPCI addresses can be configured in the current environment. After configuring your IPCI address(es) it will be necessary to run TCPIP\$CONFIG once your node has joined the cluster.

IPv4 Address may be entered with CIDR bits suffix. E.g. For a 16-bit netmask enter 10.0.1.1/16

Enter IPv4 Address []: 6.138.182.6/24



Requested configuration:

Node : I64MOZ Interface: IE0 IPCI : Yes Address : 6.138.182.6/24 Netmask : 255.255.255.0 (CIDR bits: 24)

Is this correct [YES]: Updated Interface in IPCI configuration file: SYS\$SYSROOT:[SYSEXE]TCPIP\$CLUSTER.DAT;



HP TCP/IP Services for OpenVMS Interface & Address Configuration Menu

Hostname Details: Configured=Not Configured, Active=Not Configured Configuration options:

- 0 Set The Target Node (Current Node: I64MOZ)
- 1 IEO Menu (EIAO: TwistedPair 100mbps)
- 2 6.138.182.6/24 *noname* IPCI
- 3 IE1 Menu (EIBO: TwistedPair 1000mbps)
- [E] Exit menu

Enter configuration option: E Enter your Default Gateway address []: 6.138.182.1 The default gateway will be: 6.138.182.1. Correct [NO]: YES Updated Default Route in IPCI configuration file: SYS\$SYSROOT:[SYSEXE]TCPIP\$CLUS TER.DAT; TCPIP-I-IPCIDONE, Finished configuring IPCI address information. Will I64MOZ be a boot server [Y]



Configuration Files

- SYS\$SYSTEM:PE\$IP_CONFIG.DAT
- SYS\$SYSTEM:TCPIP\$CLUSTER.DAT



SYS\$SYSTEM:PE\$IP_CONFIG.DAT

- Generated by CLUSTER_CONFIG_LAN.COM
- Read early in the boot sequence
- Provides information to PEdriver
- Can be common through out cluster
- Remote node IP address should be present in local node PE\$IP_CONFIG.DAT in order to allow remote node join the cluster
- Best practice for IP unicast: Include all IP address and have one copy throughout the cluster
- "\$MC SCACP reload" to be used to refresh IP unicast list on a live system



SYS\$SYSTEM:PE\$IP_CONFIG.DAT Configuration File for IPCI

! CLUSTER_CONFIG_LAN creating for CHANGE operation on 8-NOV-2008 10:46:19.26 multicast_address=239.242.7.193 ttl=32 udp_port=49153 unicast=6.118.162.109 unicast=6.50.12.169 unicast=6.176.56.68 unicast=5.146.235.222 unicast=6.138.182.6



SYS\$SYSTEM:TCPIP\$CLUSTER.DAT

- Generated by TCPIP\$CONFIG which is invoked by CLUSTER_CONFIG_LAN.COM
- Read early in the boot sequence
- Provides information to PEdriver to use the correct TCP/IP interface (WE0 OR WE1) for Cluster traffic
- Provides information to TCP/IP stack to initialize the interface with IP address and default route



SYS\$SYSTEM:TCPIP\$CLUSTER.DAT

Configuration File for IPCI

- default_route=6.138.182.1
- interface=IE0,EIA0,6.138.182.6,255.255.255.0



Console Messages

HP OpenVMS Industry Standard 64 Operating System, Version XBXH-J2I © Copyright 1976-2008 Hewlett-Packard Development Company, L.P.

%DECnet-I-LOADED, network base image loaded, version = 05.16.00 %VMScluster-I-LOADIPCICFG, loading the IP cluster configuration files %VMScluster-S-LOADEDIPCICFG, Successfully loaded IP cluster configuration files %SMP-I-CPUTRN, CPU #1 has joined the active set. %SYSINIT-I- waiting to form or join an OpenVMS Cluster %VMScluster-I-LOADSECDB, loading the cluster security database %EIAO, Auto-negotiation mode assumed set by console



Console Messages

%EWE0, Link up: 1000 mbit, full duplex, flow control (txrx) %EWD0, Link up: 1000 mbit, full duplex, flow control (txrx) %PEAO, Configuration data for IP clusters found %PEAO, IP Multicast enabled for cluster communication, Multicast address, 239.242.7.193 %PEAO, Cluster communication enabled on IP interface, IEO %PEAO, Successfully initialized with TCP/IP services %PEAO, Remote node Address, 6.138.185.6,!INDIA added to unicast list of IP bus, IEO %PEAO, Remote node Address, 5.146.235.222, !INDIA added to unicast list of IP bus, IEO %PEA0, Remote node Address, 5.146.239.109,!USA added to unicast list of IP bus, IE0 %PEAO, Remote node Address, 5.146.235.224,INDIA added to unicast list of IP bus, IEO %PEAO, Remote node Address, 6.176.56.68, AUSTRALIA added to unicast list of IP bus, IEO %PEA0, Remote node Address, 6.50.12.169 !GERMANY, added to unicast list of IP bus, IE0 %PEAO, Remote node Address, 5.146.238.251 ! HPVMGUEST, added to unicast list of IP bus, IEO %PEAO, Hello sent on IP bus IEO %PEAO, Cluster communication successfully initialized on IP interface, IEO %CNXMAN, Sending VMScluster membership request to system NORSP %CNXMAN, Now a VMScluster member -- system I64MOZ %STDRV-I-STARTUP, OpenVMS startup begun at 29-OCT-2008 15:20:41.10



SCACP Enhancements

- SCACP Command line Management Utility for OpenVMS Cluster
- New commands to manage and view Cluster communications using IP
- \$ "MC SCACP reload" command to refresh IP unicast list
- \$ "MC SCACP SHOW channels/IP" for IP channels summary



SCACP commands

\$ MC SCACP SHOW CHANNEL PERK

NODEG PEA0 Channel Summary 10-MAY-2008 05:09:51.38:

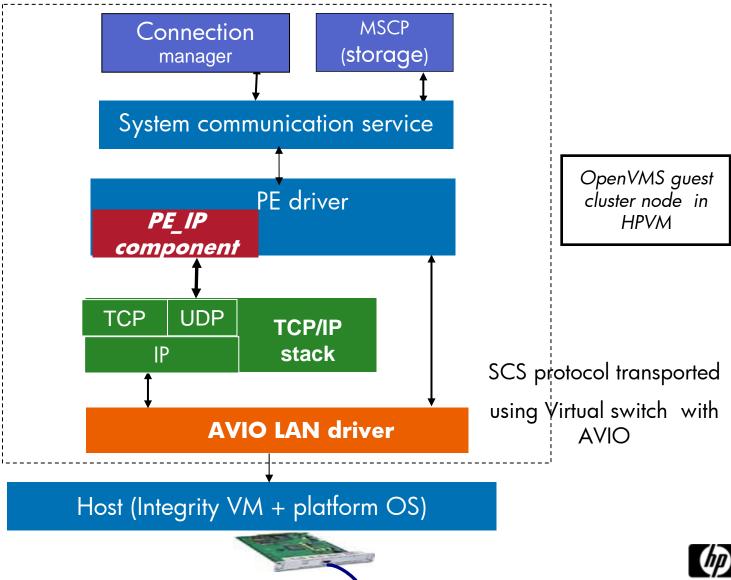
Remote LAN/IP Dev Channel ECS Buffer Delay Packets							
Node	Loc Rmt	State	e state		Size uS	ec (S+R)	
PERK	WEO IEO	Open	N(T,I,F)	1394	708.9	30410576	
PERK	EWA EIA	Open	Y(T,P,F)	1426	551.9	26586732	
PERK	WEO IE1	Open	N(T,I,F)	1394	784.2	38475399	
PERK	EWA EIB	Open	Y(T,P,F)	1426	572.4	23780101	
PERK	EIA EIB	Open	Y(T,P,F)	1426	694.1	15288091	

IP channels between nodes





OpenVMS Cluster Architecture in HPVM



Distance and Latency

- Current Distance limitation will still be applicable
- Speed of Light causes approx 1 millisecond for 50 mile roundtrip
- Distance more than 500 miles require site specific configuration and we suggest contact HP DTCS (HP Disaster Tolerant Cluster services) or Product management



Security

- Normal intranet and Internet Security principles
- VPN (virtual Private Network)
- TTL (Time to live)
- Firewalls



Performance

- Engineering has conducted initial performance test
- TCP/IP stack overhead in μ s
 - As distances increase this overhead becomes negligible
 - Better performance for clusters beyond a single LAN
- Recommended FASTPATH CPU configuration
 - LAN,TCP/IP and PE on CPU
 - Ensure headroom in CPU and no saturation



- Introduction to OpenVMS Clustering Technology
- Disaster Tolerant Clusters with OpenVMS
- Cluster Communication Architecture
- Need for IPCI solution
- IPCI Solution details

Salient features of IPCI

Customer advantage



Feature details

- Available with OpenVMS V8.4
 - Will be available with next Field Test
 - No Prior version support
 - Support for HPVM guest nodes
- Requires HP TCP/IP services for OpenVMS V5.7
 - -Not available with other TCP/IP stacks
 - -Initial release supports IPv4 only; no IPv6
 - Requires static IP addresses; optionally IP Multicast



Feature details

- Coexists with LAN interconnect for Cluster communication
- Support for Satellite nodes included
- Existing intra-node distance/latency limitation (500 miles) applies



- Introduction to OpenVMS Clustering Technology
- Disaster Tolerant Clusters with OpenVMS
- Cluster Communication Architecture
- Need for IPCI solution
- IPCI Solution details
- Salient features of IPCI
- Customer advantage



Customer Advantage

- Only IP services (No LAN bridging) are provided by some Telco Vendors. Customers can now use OpenVMS clusters with IPCI
- Lower infrastructural and Operational costs
 - No extra license/cost for LAN bridging (Layer 2 service)
- Leverage the benefits from the improvements in IP and LAN interconnect technology
- One network infrastructure in Data center for all purposes



 Contact:
 vivasvan.shastri@hp.com – Product Manager for Clusters.



Any Questions?

Thank You

