#### BRUDEN • OSSG On-Shore Systems Group

#### Bruce Ellis

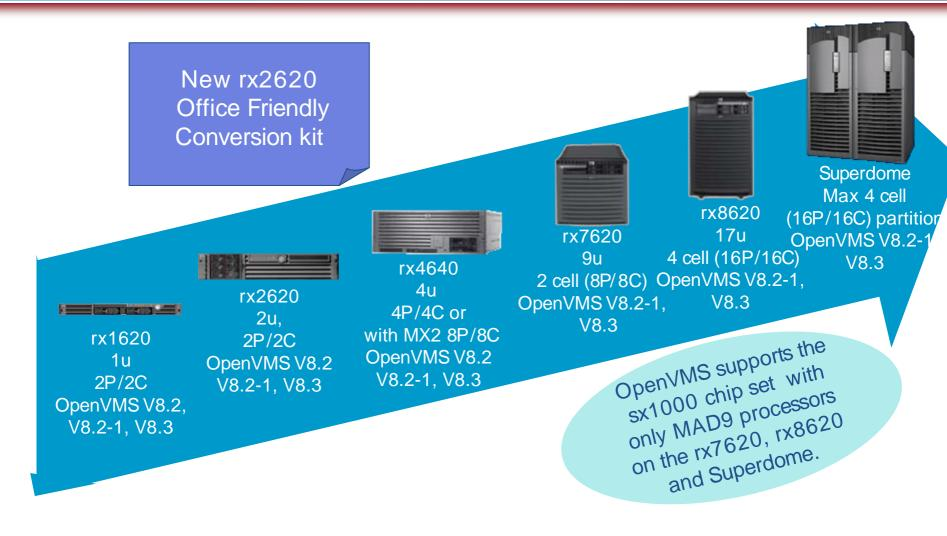
formance Update

President, BRUDEN-OSSG Based on presentations by Greg Jordan and Burns Fisher, HP OpenVMS Engineering, Hewlett-Packard Bruce, Ellis @BRUDEN.com





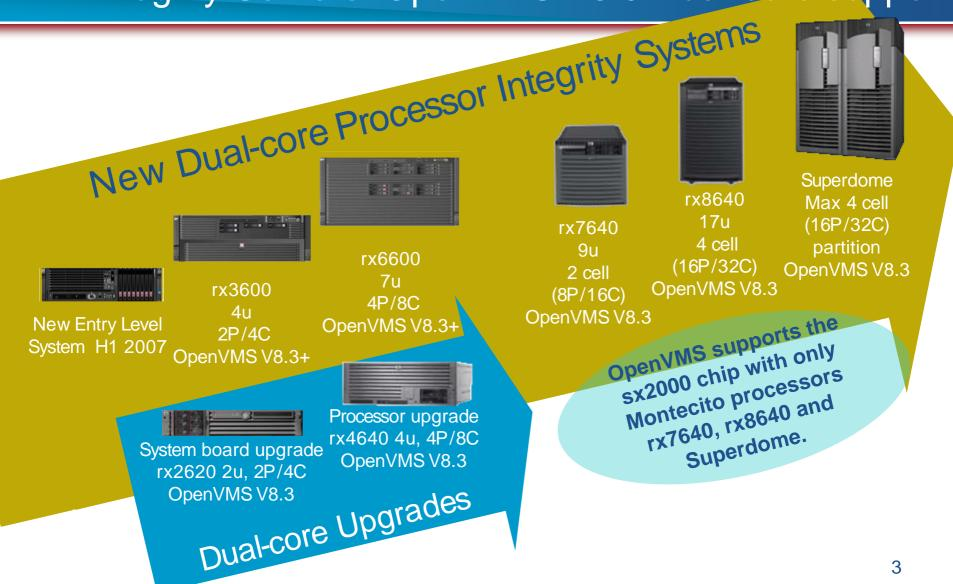
#### HP Integrity Servers: OpenVMS Madison9 support







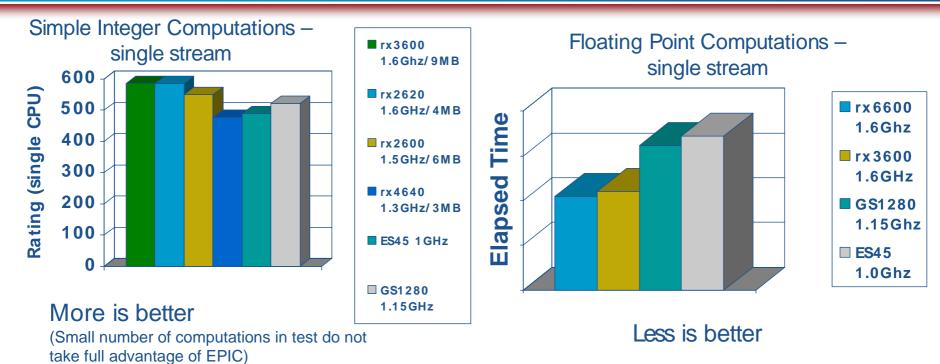
### HP Integrity Servers: OpenVMS V8.3 Dual-core support







### **CPU Performance Comparisons**



The Itanium processors are fast.

- Faster cores
- 128 general purpose and 128 floating point registers
- Large caches compared to Alpha EV7

Various SPEC benchmarks also show the Itanium processors outperforming Alpha processors





### Memory Latency

Memory Latency (small servers) Computed via memory test program – single stream Memory Latency (large servers) Computed via memory test program – single stream



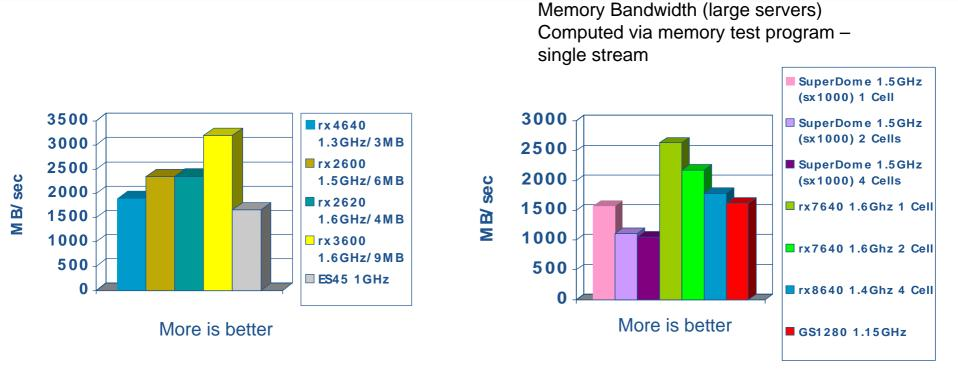
Alpha Servers have very good memory latency

• Applications that read small amounts of data from many different memory locations should perform well





### **Memory Bandwidth**



The small Integrity Servers have very good memory bandwidth

• Applications which move memory around or heavily use caches or RAMdisks should perform well





# Interleaving Across Cells

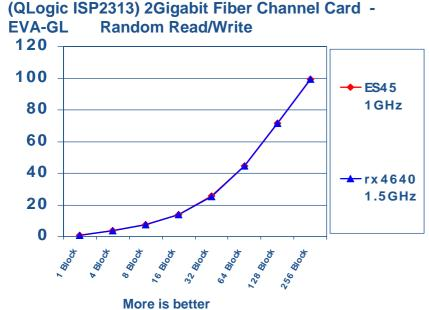
- On cell based platforms, memory can be configured as:
  - cell local
  - interleaved (the only OpenVMS supported option)
  - a combination of interleaved and cell local
- For the best interleaved performance on cell based platforms
  - The physical memory per cell should be identical
  - The number of cells should be a power of 2 (1, 2 or 4)





## **IO** Performance

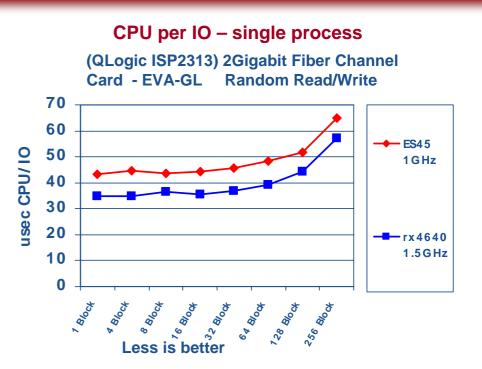
#### **IO MB/Sec – single process**



**MB/Sec** 

IO appears comparable between Alpha and Integrity Servers

> Both Integrity and Alpha can drive IO adapters at comparable levels



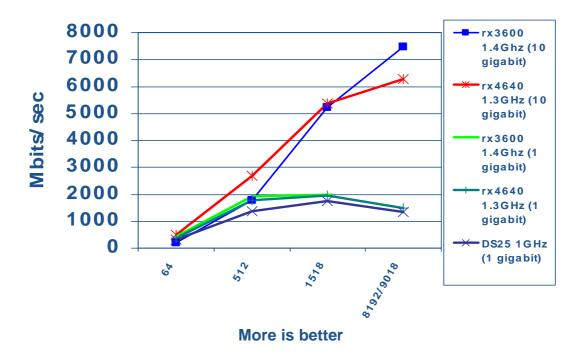
CPU cost per IO is better on Integrity servers





### **IO** Performance

#### LAN Transmit/Receive MBytes/Sec



The bandwidth capabilities of 10GB LAN (by the end of 2006) and PCI-Express will only be available on Integrity





# **IO** Performance

- IO appears comparable between Alpha and Integrity Servers
  - Both Integrity and Alpha can drive IO adapters at comparable levels
  - CPU cost per IO is better on Integrity servers
  - The bandwidth capabilities of 10GB LAN (by the end of 2006) and PCI-Express will only be available on Integrity





# IO Performance and Caching

- Cached IO performance should benefit from running on Integrity Servers
  - Better CPU Speeds
  - Better Memory Bandwidth
    - Particularly, on smaller servers
    - On larger servers, spinlock overhead (MP Synch) may cause some degradation
  - XFC, RAMdisk, etc. may benefit





# Montecito Hyperthreads

OpenVMS V8.3 provides support for Hyperthreads on Montecito based Integrity Servers.

- Processor
  - A chip or package. 2 cores and 4 hyperthreads per Processor/Package.
- Core
  - An entity within a processor that physically executes programs.
- Hyperthread
  - An entity within a core that logically executes programs.





# Montecito Hyperthreads

### -CPU

- An OpenVMS abstraction for an entity that executes programs.
- Thread of execution
  - A software concept of what a CPU executes.





# Hyperthreading vs. Dual Core

- Both are features of Montecito Itanium chips and are abstracted as CPUs on OpenVMS.
- Dual Core
  - Two CPUs on the same chip.
  - Separate
    - Cache (Processor cache is divided between cores, i.e. processors with 18/24MB cache yield 9/12MB per core)
    - Processing units
    - State
  - Shared
    - Bus interface
  - Simultaneous execution





# Hyperthreading vs. Dual Core

### - Hyperthreads

- A set of execution state in a core.
  - User registers
  - Control Registers
  - Instruction Pointer (IP)
  - Etc.
- Shares execution resources with other threads.
- Only one active thread of execution (hyperthread) at a given time.
- Threads switch based on:
  - Block (cache miss)
  - Timer





# Hyperthreading vs. Dual Core

### - Hyperthreads

- O/S has no knowledge or control of hyperthread switches.
- Each hyperthread appears as a CPU to OpenVMS.
- CPUs that share the same core are called "Cothread CPUs".





# **Enabling Hyperthreads**

#### From OpenVMS

```
$ hthread=="$sys$test:hthreads"
$ hthread show
Hyperthread information for this system:
These processors are capable of hyperthreading
Hyperthreads are currently enabled.
Hyperthreads will be enabled after the next reboot
$
$ hthread on
Hyperthread information for this system:
These processors are capable of hyperthreading
Hyperthreads are currently disabled.
Hyperthreads will be enabled after the next reboot
$
```

#### From EFI Shell

Shell> cpuconfig threads [on/off]

Must reinitialize after change





# Viewing Hyperthreads

\$ show cpu/br 0,32									
System:	SKD00, HP rx8640	) (1.60GHz/9.0MB)							
CPU 0	State: RUN	CPUDB:	82054000	Handle: 0000A5F0					
	Owner: 000004C8	3 Current:	000004C8	Partition 0 (SKD00)					
Cothd: 32									
P	rocess: SYSTEM	PID:	00000417						
CPU 32	State: RUN	CPUDB:	824FEB00	Handle: 0000C7F0					
	Owner: 000004C8	3 Current:	000004C8	Partition 0 (SKD00)					
	Cothd:	0							
\$									
\$ show cpu/br 7,39									
System:	SKD00, HP rx8640	) (1.60GHz/9.0MB)							
CPU 7	State: RUN	CPUDB:	824CEC80	Handle: 0000AD60					
	Owner: 000004C8	3 Current:	000004C8	Partition 0 (SKD00)					
	Cothd:	39							
CPU 39	State: RUN	CPUDB:	8250C580	Handle: 0000CF60					
	Owner: 000004C8	3 Current:	000004C8	Partition 0 (SKD00)					
	Cothd:	7							
\$									

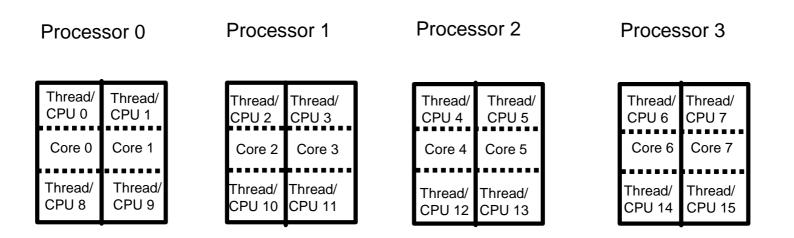




# **General View of HyperThreads**

With HyperThreads, a "CPU" is something on which OpenVMS can schedule execution.

- The HyperThread defines a state, a set of registers, etc.
- Only one HyperThread can be using a core at a time.
- When two threads of execution have been scheduled on "CPUs"/HyperThreads in the same core, they can trade the use of the core, in a fashion similar to an on core context switch.

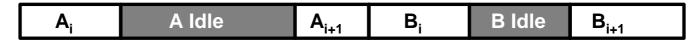




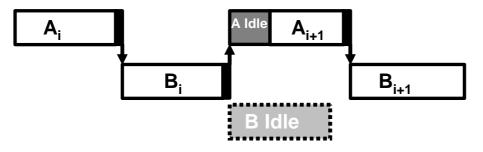


#### Hyperthreading with Stalls vs Hyperthreading with No Stalls

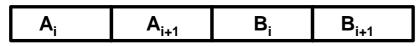
Serial Execution with Stalls (no Hyperthreading)



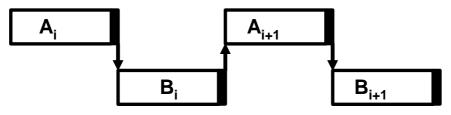
#### Hyperthreading with Stalls



Serial Execution with No Stalls (no Hyperthreading)



#### Hyperthreading with No Stalls

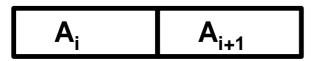






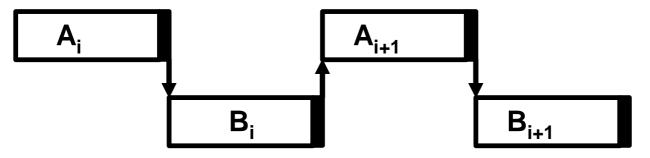
# Two Cores vs Hyperthreading (NoStalls)

Serial Execution with No Stalls on Two Cores



l B <sub>i</sub>	В <sub>i+1</sub>
•	

Hyperthreading with No Stalls







# Sample Run on Single Core

```
Session 1
$ set process/aff/perm/set=31
$ r tc cf
cycle interval = 0.0000000250000 seconds
cycles 10282355676
time to execute = 25.70588919000000 seconds
Wall clock time: 49143ms
System CPU time: 25620ms
Session 2
$ set process/aff/perm/set=31
$ r tc cf
cycle interval = 0.0000000250000 seconds
cycles 10353364312
time to execute == 25.88341078000000 seconds
Wall clock time: 49225ms
System CPU time: 25900ms
$
```





### Sample Run on Single Core with CoThreads

```
Session 1
$ set process/aff/perm/set=31
$ r tc cf
cycle interval = 0.0000000250000 seconds
cycles 14092713701
time to execute == 35.23178425250000 seconds
Wall clock time: 35322ms
System CPU time: 18640ms
$
Session 2
$ set process/aff/perm/set=63
$ run tc cf
cycle interval = 0.0000000250000 seconds
cycles 14346088453
time to execute == 35.86522113250000 seconds
Wall clock time: 35950ms
System CPU time: 19260ms
$
```





## Sample Run on Two Cores

```
Session 1 (Still affinitized to CPU 31)
$
$ r tc cf
cycle interval = 0.0000000250000 seconds
cycles 9572697013
time to execute == 23.93174253250000 seconds
Wall clock time: 23997ms
System CPU time: 23920ms
$
Session 2 (Non-Co-Thread CPU)
$ set process/aff/perm/set=32/clear=63
$ stop/cpu 63
%SMP-I-CPUTRN, CPU #63 was removed from the active set.
$
$ r tc cf
cycle interval = 0.0000000250000 seconds
cycles 9726287048
time to execute = 24.31571762000000 seconds
Wall clock time: 24398ms
System CPU time: 24290ms
$
```





# Sample CoThread Tests

	alone	OFF	ON	Improvement
4640 (1.44GHz / 9MB)	17.9	54	51.7	4%
8640 (1.6GHz / 9MB)	21.5	63	54.8	13%
Sanddune (1.6GHz / 12MB)	23.9	67.6	52.2	23%

For the threads ON and OFF tests there were 10 copies of the program run on 4 cores.



## **CoThread Considerations**

- General Considerations
  - No benefit without more COM/CUR processes than cores.
  - Applications with poor locality (Many Dcache misses) will benefit
  - Applications with good locality may run slightly slower
  - Systems with higher memory latency will generally benefit more than systems with better (lower) latency
  - Tuning is critical to minimize system overhead (2% untuned vs. 13% tuned improvements on rx3600)





## Areas that are Slower on Integrity

- There are a few areas where the equivalent operations on Integrity systems are slower
  - Alignment Faults
  - Exception Handling
  - Locking code in the working set (more on this coming up)
  - VAX Floating Point Data Types (due to conversions)
  - Various PAL calls (INSQUE, REMQUE)
  - Did you compile /NOOPTIMIZE?





# Integrity Images are Larger

- Integrity Images are typically 3 times as large
  - Can result in more pagefaults and IO
  - Require larger GH regions if images are installed resident
  - Requires more disk space for listings and object files
  - Larger quotas may be necessary





Alpha

Integrity

### V8.3 Performance & Scaling Enhancements

- RMS Global Buffers in P2 Space
- "File not found" errors perform much faster on Integrity
- Reduced alignment faults in the OS and numerous components
- Installed Resident Images now have code in S2 space
- Support for shared address data for installed images





Alpha

Integrity

### V8.3 Performance & Scaling Enhancements

- Improvements in the code to Probe access to virtual address
- Improvements for PEDRIVER Block Transfers
- Reduced the time to write an Integrity crash dump
- Lock Manager improvements for computing group grant mode (available in remedial kits too!)
- Eliminate usage of the SCHED spinlock for PFW and PFC upcalls affects POSIX threads apps





# V8.3 Performance Work

- Alignment Faults
  - On going reductions in the operating system and associated products
- Lock Manager
  - Improved Group Grant Mode computation (ECO kits back to V7.3-2)
- PEDRIVER Block Transfer Improvements
  - Changed a TB Invalidate ALL to a TB invalidate single which occurs for all block transfers
- RMS Globlal Buffers are now in 64-bit address space
  - The maximum number of global buffers per file has increased from 32k to over 2 billion
  - See the New Features manual for new commands and mixed version support





# V8.3 Performance Work (Continued)

- XQP File Not Found Processing (V8.2-1 tima)
  - The design of the XQP was such that all errors were signaled
  - As noted previously, exception handling on IA64 is very slow compared to Alpha
  - Signaling a file not found error is a very common operation for the XQP especially
    - This was a big issue for applications such as web servers, etc...
  - The XQP was taught to return this status as opposed to signal the status
- Resident Image Code Region
  - The resident image code region is now created in 64-bit space
- AST Queuing and Delivery
  - The main-line code path has been streamline





# V8.3 Performance Work (Continued)

- Poolzone Memory Purges
  - Reclaiming memory from pool zones (used by the XFC and the lock manager) could be slow (ECO kits back to V7.3-2)
- MONITOR ALIGN (Integrity)
  - A new MONITOR class called Align is available with V8.3
  - This will display the rate of alignment faults on the system
  - Alignment fault rates will also be broken down by mode





# Performance Change - \$LKWSET[\_64]

- In OpenVMS V8.2, the behavior of \$LKWSET[\_64] was changed
  - \$LKWSET would lock the entire image if the virtual address range fell within an image
    - The above change is necessary on Integrity platforms since it is difficult to determine all the parts of the image that must be locked when locking code sections into the working set
    - The above \$LKWSET change was also made for Alpha in V8.2
  - The \$LKWSET change can have a large impact on performance for code paths that frequently lock and unlock parts of an image
  - Several customers were impacted by this after migrating from OpenVMS V7.3-2 to V8.2
  - The Alpha behavior has reverted back to the prior V7.3-2 behavior via ECO kits





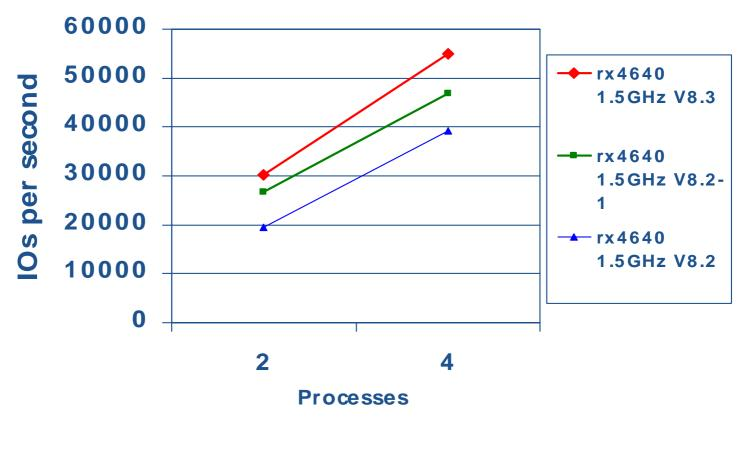
### **\$LKWSET Recommendations**

- For existing Alpha code no changes should be necessary since behavior is returning to that of V7.3-2
  - For high frequency usage of \$LKWSET on Integrity, there are several options:
    - Under an initialization flag or routine lock the necessary parts of the image once
      - The above will result in the entire image getting locked on Integrity and only the necessary parts of the image for Alpha for the life of the image
    - Under an initialization flag or routine call lib\$lock\_image once
    - The above will lock the entire image for both Integrity and Alpha. The lib\$lock\_image routine is only available as of V8.2
  - For code that resides in a very large image
    - If possible move the code that needs to be locked into a small sharable image – doing so will greatly reduce the amount of pages that need to be locked into the working set





### RMS1 (Ramdisk) OpenVMS Improvements by version



More is better





Integrity

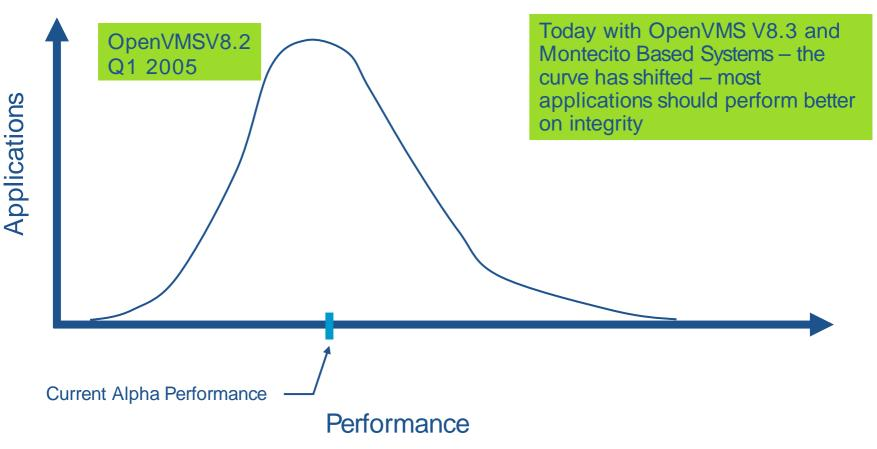
## Performance

- The OpenVMS operating system performs well on Integrity servers with just a few caveats
  - alignment faults apps as well as OS need to eliminate them
  - exception handling we are working on significant improvements
- Each OpenVMS release shows performance improvements over the previous – 8.0, 8.1, 8.2, 8.2-1, 8.3.....
- Integrity Servers have substantially lower price/performance
- Most applications should show better performance on Integrity servers
- If you port an application and are disappointed in performance, OpenVMS Engineering wants to know!
  - Please contact: OpenVMS\_Perf@hp.com





## The Performance Curve







# Questions?

#### BRUDEN-OSSG thanks you for attending this session.

- See us at <a href="http://www.BRUDENOSSG.com">www.BRUDENOSSG.com</a> for:
- •Performance analysis
  - •(Performance Results Or No Expense)
- •Porting assistance
- •Special OPS (OpenVMS Programming Services)